
### Astrology Essays

## Ciro Discepolo

# EXERCISES IN AIMED SOLAR RETURNS FROM THE BLOG OF CIRO DISCEPOLO (54)



Ricerca '90 Publisher

Copyright © 2012 Edizioni Ricerca '90 Viale Gramsci, 16 80122 Napoli - ITALY discepolo.ciro@gmail.com www.solarreturns.com www.cirodiscepolo.it

## Ciro Discepolo

## EXERCISES IN AIMED SOLAR RETURNS FROM THE BLOG OF CIRO DISCEPOLO (54)

# Exercises in Aimed Solar Returns from the Blog of Ciro Discepolo (54)

#### Dear Ciro,

My name is Tom and i live in Bucharest Romania.

Please tell me what i have to do in the next days, because my next birthday is 11 july 2012 and i was born on 11 july 1977 06:00 in Bucharest Romania.

What i must do to have a good year? It is very hard to relocate but if i have no other choice, i will travel anywhere you will tell me.

Thank you very much because you exist and help us all.

Tom

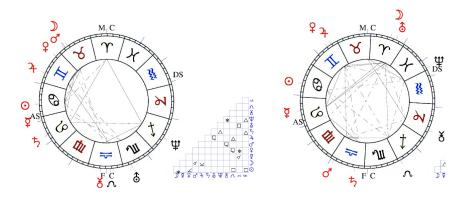
#### Dear Tom,

in this blog we know only the Active Astrology to help people with problems and I advise you to spend your next birthday in Fort Simpson, Canada.

We work on the base of thousands of written positive testimoniances. But we know that there are other "astrologers", of the human and of the animal world of "astrologers", that advise to use the positive thought or the Macig Pipe or the practice of striking cops.

Unfortunately these astrologers are some absolute zero without not even an only reference...

Best wishes



ASR 2012 For Fort Simpson Canada For Tom

\*\*\*

#### Thanx,

so that mean, that im doing mistakes when am trying to do SR chart. If i want to look at London or other city, do i have to take the same GMT as was at my doughters birthday or the time which in that country will be at the time of SR?

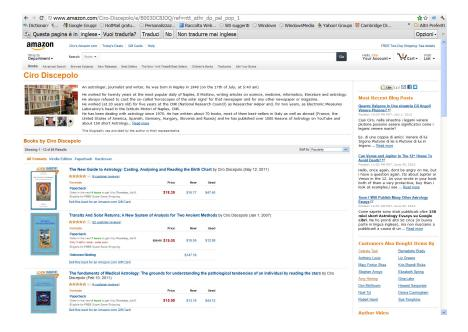
And if in Lithuania now GMT+3, but at my birthday was GMT+4, so wich GMT i have to take for future SR chart?

Zoe

#### Remember Zoe,

in the calculation for a Solar Return you can put, as Time Set, 0 or -1 or +5: it is not influential.

I think that the best way to learn calculating a Solar Return or a Lunar Return is to study a specific book as the one that you see above and that you can get here:



Here you can read a part of the specific chapter:

#### 10. How you can make Calculations by Hand

First of all, let me clear the air of possible misunderstanding. In fact, we often hear conversations like this: "When he casts the Houses, Mr. Discepolo does not subtract the time zone, while Mr. Smith does." An inexperienced reader might think that there are two different mathematical calculations implying different results. Of course, it is not so. It is simply a case of two individuals blowing their noses in different ways.

One raises the handkerchief directly to his nose, while the other passes the kerchief below his knee before raising it to the nose. The first method is simpler; the other is a little more cumbersome. Therefore, please accept a golden advice. When you want to follow an author, follow him from the very beginning, i.e. from how to calculate an Ascendant; then let him lead you to the more complex calculations.

I personally believe that, today, wasting time to calculate and draw natal charts and charts of Solar Returns by hand is absolutely anachronistic, since there are affordable computer programs that can do it for you in seconds. Also, if you visit my main web page, www.cirodiscepolo.it, you can use my computing engines for free, that

allow you to calculate and draw – in a very precise way – any birth chart and any chart of Solar Return you wish for each point on the Earth: even small villages with a few hundred inhabitants.

Remember that my web pages are supported by a huge database of locations across the world, that accounts for their relevant time zone – both current and historical. For example, the database 'knows' in which years there have been summer time in force in different countries; starting from which year has Ireland applied the Zero time zone; the years and countries where 'War-Time' was followed, and so on.

On the other hand, it seems reasonable that an astrologer should first learn to do the required calculations by hand, and only after becoming familiar with it, should break free of this tedious exercise.

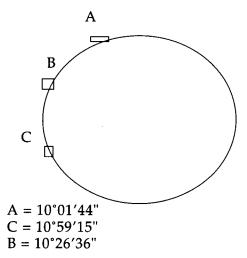
Given below are some practical examples. I recommend you to meticulously follow every step without taking any liberties that may affect your complete understanding of the process involved.

Let us start with a celebrity whom we have already met in this book. I refer to Marilyn Monroe's birth chart, as well as to her Solar Return preceding her death, which took place under unclear circumstances on the 5th of August 1962, at her Los Angeles mansion. She was also born in Los Angeles on the 1st of June 1926, at 9:30 am Pacific Standard Time – corresponding to 8 hours west of Greenwich, London.

To begin the exercise of casting a Solar Return chart, we have to determine the corresponding Greenwich Time when the Sun returned—in June 1962—exactly on the longitude of the Sun in Marilyn's Natal horoscope, which is 10° 26′ 36″ in Gemini. Then we proceed to browse the page of June 1962 in my professional Ephemerides 1920-2000 (published in Italy by Armenia). There we identify the two longitudes (and their corresponding dates) within which Marilyn's birth Sun's longitude falls. They are respectively, 10°59′15″ on the 2nd June and 10°01′44″ on the 1st June 1926, at 0:00 GMT. Subtracting the smaller longitude from the larger we get to know the apparent speed of the Sun for the 24 hour period:

$$10^{\circ}59'15'' - 10^{\circ}01'44'' = 0^{\circ}57'31''$$

Now, consider the following figure. It has been intentionally schematized without proportions, but it may help making the concept clearer.



As a next step, we subtract the smaller longitude (i.e. A) from the birth longitude of the Sun (B). The result is as follows:

(B)
$$10^{\circ}26'36'' - (A)10^{\circ}01'44'' = 0^{\circ}24'52''$$

This is the angular distance (B-A), which is a measure of how much the Sun moved from the beginning of the previous day to the point that corresponds to the position of the Natal Sun. The interpolation is not perfectly linear, but the deviation from the true value is negligible. This is the value that you have to look for in the tables of the 'Daily pace of the Sun' enclosed in my volume I transiti, published by Armenia editore.

In particular, you have to open the page containing the daily pace of 0°57'31", i.e. the closest one to the pace that we have just calculated: 57'30" above. In the relevant column, you have to look for the value nearest to 24'52" and note the corresponding value in time: 10h 25m (This value is the time equivalent of 24'57", which is closest value to the one we have just calculated.) If we had let a computer do the calculations, the result would have been: 10 hours and 22 minutes.

What does this result mean? It represents the exact time of the Solar Return of Marilyn Monroe, on the day 1st of June 1964, in Greenwich.

We have now laid the cornerstone for casting Marilyn's chart of Solar Return. In order to 'domificate' – i.e. to cast the Ascendant of SR and subdivide the whole chart into the twelve Houses – we have to know where Marilyn was physically at that moment.

It appears likely that she was in Los Angeles or nearby. Therefore,

you have to subtract 8 hours (corresponding to the time difference between London and Los Angeles) from the time that we have just calculated, which gives you a result of 2:25.

Now all that we have to do is to cast a fictional birth chart as if a baby was born on 1st June 1962, at 2:25 in Los Angeles. The resulting chart is also the horoscope of Marilyn Monroe's Solar Return of that year. It has the Ascendant at 26°17' Aries, and the Midheaven at 16°04' Capricorn. If we had had a computer do the calculations, we would have obtained slight differences:

 $AS = 25^{\circ}12'$  Aries

MC = 15°22' Capricorn

Now let us imagine that the beautiful actress spent the SR in Rome. How would we have cast the Solar Return? It is quite easy. We would have added the time that separates Italy from Greenwich (Rome is east of London). In other words, we would have cast the fictional birth chart of a baby born in Rome at 11:25, with these results:

 $AS = 5^{\circ}06' \text{ Virgo}$ 

 $MC = 0^{\circ}20'$  Gemini

Let us look at one more example. Assume that Marilyn spent her birthday of 1962 in Sydney, Australia. So, always starting from 10:25 London time, you add (because Australia is also east of Greenwich) 10 hours, corresponding to the time zone of Sydney as compared to that of Greenwich. We now cast the fictional birth chart of a baby born on the 1st June 1962 at 20:25 in Sydney – not forgetting that Sydney is located in the Southern Hemisphere. The new chart has:

AS = 29°11' Capricorn

 $MC = 18^{\circ}21$ ' Libra

In all these three locations, the Sun will have the same longitude, i.e.  $10^{\circ}26'36''$ .

As you can see, there is absolutely no need to take into consideration the summer time that could have been in force in a given place.

You have also seen that it is very easy to perform these calculations. On the other hand, why bother when there are computers that can do the job for us?

There is also a third way to do these calculations, a semi-automatic

method. Visit my web page http://www.cirodiscepolo.it/calcola.asp where a powerful calculation engine developed by my incomparable friend Luigi Miele allows you to perform the same calculations described above, avoiding the usage of an interpolation table, thanks to a special sexagesimal calculator that you can find on that very page. Just follow the instructions given below.

Have fun.

This interactive page allows you to perform calculations in sexagesimal. You can add, subtract, multiply or divide values expressed in degrees, minutes and seconds or in hours, minutes and seconds. What is it for? Hopefully, the following example makes it clearer. Suppose we want to know the hourly pace of the Sun for a given date, say the 15th of April 2009. Open a volume of ephemerides. There you can find that on that day at 0:00, the Sun is 25°09'42''Aries, and that the following day at the same time, it is 26°08'25'' Aries. The first step is subtracting the two values, which allows you to know how much the Sun has moved in those 24 hours:

 $26^{\circ}08'25'' - 25^{\circ}09'42''$  that, with the help of this page, turns out to be  $0^{\circ}58'43''00$  (The double zero stands for hundredths of a second.).

Now, to know the hourly pace of the Sun, you must divide this value for 24:

0°58'43" / 24

Once again, the conversion algorithm of this page gives you the correct result: 0°02'26''79 (79 stands for 79 hundredths of a second.).

What is the use in knowing the hourly pace of the Sun? For example, in casting a chart of Solar Return, suppose you are considering a birth in Treviso, Italy, on the 16th of April 1955, at 12:25 pm, and you want to calculate at what time (GMT) the Sun comes back to its natal position in 2009.

You know that the longitude of the natal Sun in the subject's birth chart is 25°42'05", therefore, in 2009, his or her astrological/astronomical birthday is on the 15th – not on the 16th of April. And – at what time?

On the 15th of April 2009 at 0:00, the Sun is located at 25°09'42' of Aries. To reach 25°42'5', it has to move by 32'23'.

Hence we can set the following proportion:

if the Sun moves by 0°02'26''79 every hour, how many hours does it take to move by 32'23''?

$$0^{\circ}02'26''79 / 1 = 32'23'' / x$$
  
where  $x = (32'23'' \times 1) / 0^{\circ}02'26''79$ 

Now you have the following possibilities:

- 1) You use a precise software programme of astrology that does everything for you; or
- 2) You use the tables of interpolation given in my volume I transiti, published by Armenia editore; or
  - 3) You use this webpage and its interactive algorithm.

In any case, the result is 13 hours 14 minutes 11 seconds 75 hundredths of a second, which means that the subject's birthday takes place at 13:14 London time.

The same procedure also allows you to calculate easily Natal charts, Lunar Returns, primary directions and everything you need and has to do with degrees, minutes and seconds or with hours, minutes and seconds.

\*\*\*

#### Dear Ciro,

just found your website, GREAT!!!

I absolutely have to learn Italian...;-)

Only one question: What do you think about parallaxe (topocentric position of moon instead geocentric position) in the computation of lunars?

Difference between both times vary between zero minutes and about two hours.

I got always better hits, if i use topocentric position of moon.

There is also an example related to new moon and locality mapping:

"To use Parallax or Not to use Parallax!" by Alphee Lavoie

http://www.alphee.com/air\_reading/parallax/alphee\_to\_use\_parallax.htm

You have great experience and I am very interested in your opinion.

Have you made comparisons inclusive/without parallaxe of the moon?

best regards

Ulrich Maier from Germany

#### Thank you, Ulrich,

for the compliments. Also I am a great fan of Germany and I was, many decades ago, the editor of a book of Reinhold Ebertin in Italy.

However if you will learn the Italian language you will read some extraordinay things as the horoscopes of Paolo Fox and of Marco Pensatori: think, they are able to make forecasts for all the people of the world, born in every day, in every year, in every hour, in every place, day by day, for 2012, 2013,... 2050... Is it not fantastic?

But let's go to your question. I will answer first presenting you a good review of a Chicago colleague to a book of mine. From www.Amazon.com:

5.0 out of 5 stars Not for amateurs or the faint of heart, August 21, 2011 By Roy "Roy" (Chicago, IL)

This review is from: Transits And Solar Returns; A New System of Analysis for Two Ancient Methods (Paperback) This is an excellent compilation of Ciro Discepolo's research. In it, he clearly describes the principles of his "Active Astrology" method. In that I have been an astrological practitioner for many years, it's easy for me to see that his descriptions are based on sound astrological principles. For some the translation into English might be a little difficult, but untangling some of the idiomatic expressions and metaphors he uses can be a lot of fun, in fact, I find his writing as enjoyable as his overall concept.

What makes this particular book unique is the clear explanation of the basics of the system he works with. Starting with certain fundamental axioms about the structure of the Solar Return chart, he makes it clear that you can actively change this structure and therefore change the indications for the entire year.

This is what could be called (in a mixture of modern and Elizabethan metaphors) "tweaking the accidental dignities." Although he uses many examples to show that this is a verifiable principle, he doesn't go deeply into methods other than "aimed" Solar Returns, or traveling to the location of the best possible chart, for moderating the effects of transits.

He has written other books that cover the subject in greater depth; please see my review of Aimed Solar and Lunar Returns for more about this. He does remind the student over and over again that the effects of a given transit are subject to the quality of the Solar Return in which they fall, and that's really important to the way this method works.

The reason I titled this review "not for amateurs" is simple. Someone who has not worked with astrological charts and predictive methods could be frightened by some of what he says, and when emotions get involved, the basic principles go out the window.

Adding more on timing transits would be helpful for beginners as well. These additions would make it easier for more excitable beginners to relax and enjoy the writing as much as I do.

One more thing - these charts are calculated in the tropical zodiac without precession. I learned a number of years ago that this type of chart (which I refused to use for a number of years because my involvement with sidereal techniques and methods) can actually be very accurate if you base your interpretation on the planets in the houses.

The Aimed Solar Return gives an entirely new perspective as to what to do with this type of chart. Again, others may find plenty to criticize about the book, but I found it very enjoyable reading.

I'm actually on my 3rd copy now, and still having fun with it. Aiming the Solar Return and "Exorcism of the Symbol" work. Period.

This is a great book if you're interested in learning to use astrology in a proactive and preemptive way.

Here is the key of my method. I work a lot on the Houses and not on the Signs or on the Signs' degrees. I will depart almost every month for the Lunar Returns and for the Solar Returns and I work a lot on the House's Cusps (+ or - 2,5 degrees from the border). Sometimes I travel in a precise point of the desert or of the Siberia territory (by my GPS instrument) to get that precise cusp.

Every month I receive confirms of the goodness of this method, in the last 42 years: from my Lunar and Solar Returns and from the ones of my thousands of students and of colleagues of mine that in the whole world apply my rules. If I change the moment of the Lunar Return also of 15 minutes, I get different results: completely.

In these pages you can read the testimoniances of thousands of people that every day obtain the goals that they desire to reach.

On the matter Solar and Lunar Returns I have published about twenty books with thousands of examples that you can read to have confirms or not. I hope that also you will add to us making experiments on the border of 2,5 degrees to demonstrate the efficacy of this method.

For a my complet bibliografy and other news, you can consult this page:

https://plus.google.com/108726532055915587593/about

I hope to read you often. Best regards.



Ciro Discepolo, an astrologer, journalist and writer, was born in Naples in 1948 (on the 17th of July, at 5:40 am).

He worked for twenty years at the most popular daily of Naples, Il Mattino, writing articles on science, medicine, informatics, literature and astrology. He always refused to cast the so-called

'horoscopes of the solar signs' for that newspaper and for any other newspaper or magazine.

He worked (at 20 years old) for five years at the CNR (National Research Council) as Researcher Helper and, for two years, as Electronic Measures Laboratory's head in the Istituto Motori of Naples, CNR.

He has been dealing with astrology since 1970. He has written over 65 books, most of them best-sellers in Italy as well as abroad (France, the United States of America, Spain, Germany, Hungary, Slovenia and Russia). He has published also about 750 Astrology lessons on YouTube. In 1990 he founded the quarterly Ricerca '90, which he's been directing since then.

He's been doing statistical researches from the very beginning of his interest in astrology.

At the beginning of the '90s, he obtained very brilliant results with researches on astral heredity on a sample of over 75,000 subjects.

He's been holding seminars, courses and lectures in different universities and cultural centres in Italy and abroad.

He particularly deals with Predictive Astrology and Aimed Solar Returns. According to many colleagues he may be considered the greatest living expert of this sector. In fact not only he wrote a dozen of texts on this specific segment of the "Art of Urania" - he can also rely on an experience of more than 20,000 aimed birthdays (covering the years 1970 to 2007) that he suggested, whose outcomes he collected at an interval of one year.

He developed extremely advanced software packages for the study of Predictive Astrology, also projecting an innovative algorithm which is particularly useful for the dating of events within one year for individuals or groups of people.

He is deeply interested in informatics. Astrologically speaking, he followed the school of André Barbault.

He founded the school of the Active Astrology.